## Patios, Carports and Pergolas



Prior to the construction of a patio an application for a building permit must be **Shire of Murray** lodged with, and approved by Council's Building Services.

Patio/Carport – A structure with a waterproof roof cover designed to shelter outdoor activities and has two or more sides open and not less than  $\frac{1}{3}$  of its perimeter open.

**Pergola** – An open sided structure used for shading and screening. Roof covering is limited to wide spaced battens, open lattice and/or pervious shade cloth.

A "minor" pergola less than 20m² in area and not exceeding 2.4m in height and/or a "minor" patio less than 10m² in area and 2.4m in height generally does not require a Building Permit providing it complies with the setback requirements below. Only one such "minor" pergola and/or patio is permitted on a lot without a Building Permit.

Planning Approval – Please check with the Shire of Murray's planning services before submitting a building application as some structures require planning approval and a building permit.

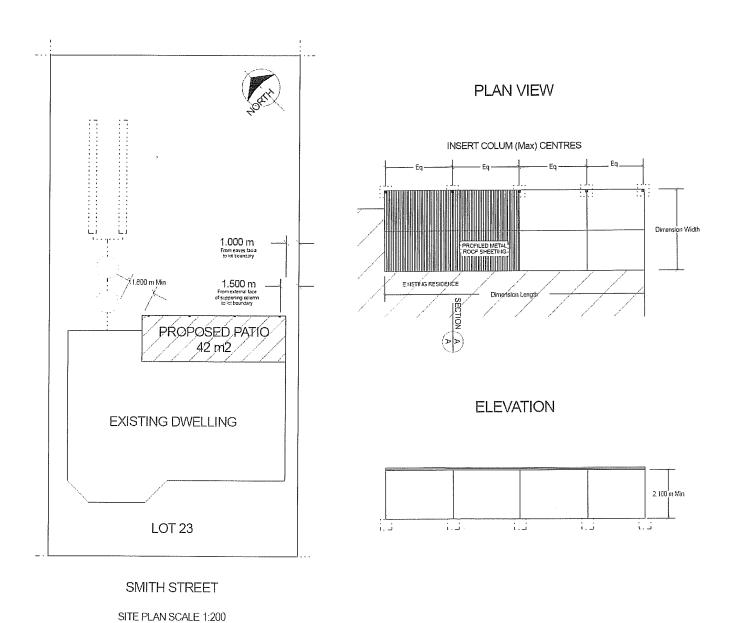
**Setbacks** - In residential areas, patios, pergolas and shade sails generally can have their posts to the boundary. The roof cover may not project closer than 0.5m to the boundary. On larger "Special Rural" or "Rural Residential" zoned land, all structures must be within the Building Envelope for the Lot, or setback in accordance with the requirements of the Town Planning Scheme No 4 (typically 20m for most Rural Residential lots). Supporting posts must be at least 1.8m away from leach drains and at least 1.2m away from septic tanks.

Building Permit Application - for a patio/carport, or pergola must be accompanied by:

- 1. A completed building permit application form, either a certified (BA1) or an uncertified (BA2) signed by the builder.
- One copy of a site plan, indicating the location of the proposed building, any existing buildings on site
  and the location of the septic system and leach drains if applicable. The Building Envelope must be
  delineated if applicable. All setbacks to boundaries, existing structures and the Building Envelope must
  be indicated on the site plan.
- 3. One copy of a floor plan indicating overall dimensions, spans, spacing's etc at a scale of 1:100.
- 4. One copy of a section detail drawing confirming the method of constructing the proposed building at a scale of 1:100. This detail will be required to be endorsed in ink by a professional engineer if the Patio or Pergola is greater than 6.0m in span or when the Building Surveyor considers that the proposed details may not be structurally adequate. Details should include, but are not limited to, footing details and connection details confirming how the patio or pergola will be attached to any existing buildings.
- 5. Payment of application fees. Building fees are calculated on construction value with a minimum Council fee of \$110.00 and a \$61.65 Builders' Registration Board Lew.
- 6. Patios, and Pergolas exceeding \$20,000 in value must be constructed by a registered builder OR an Owner/Builder Statutory Declaration must be completed and submitted to the Building Commission.

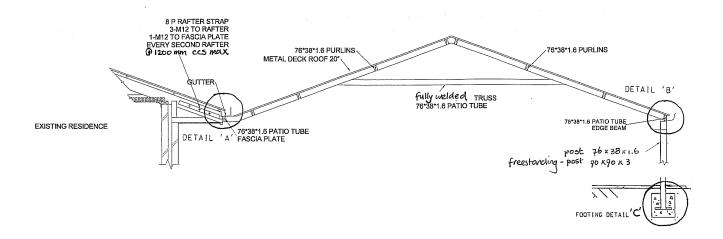
For further information on Patios and Pergolas contact Council's Building Services on 9531 7605.

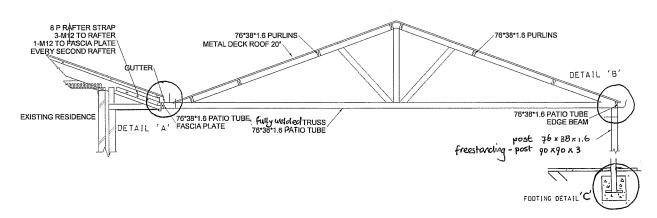




## Details that can be used for a Building Application



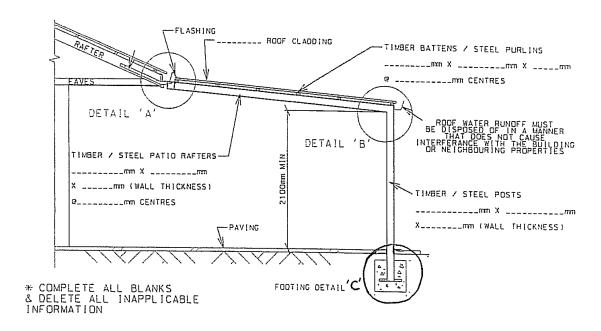




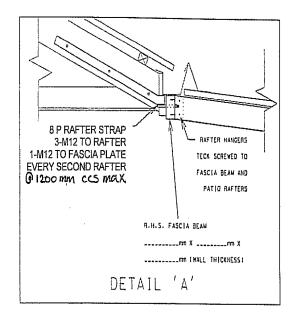
Steel truss design with a maximum span of 6m

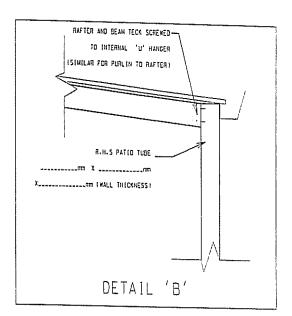
Maximum spacing 3m





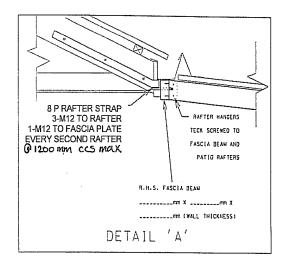
## Flat patio design with a maximum span of 6m

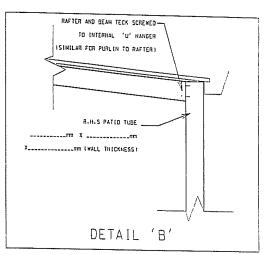




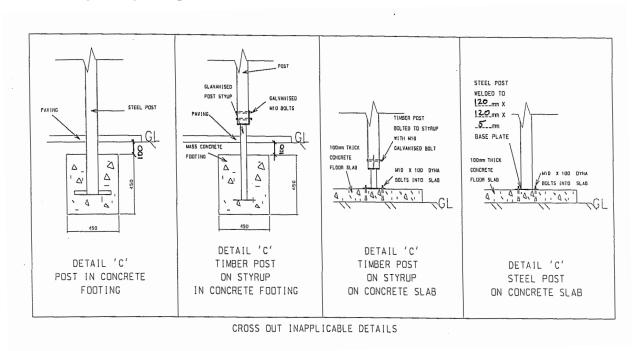
Flat patio design with a maximum span of 6m Timber connection details







Flat/gable patio design with a maximum span of 6m – steel connection details – maximum post spacing 3m



Flat/gable patio design with a maximum span of 6m footing details